

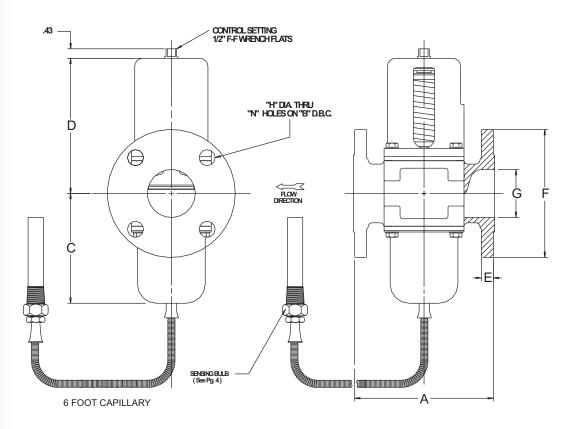
2-WAY DIRECT ACTING WATER REGULATING VALVE WITH THERMOSTATIC ACTUATOR

SELECTION CRITERIA

- Marine water use
- Direct acting
- Actuation by temperature
- Open on temperature increase
- Optional open on temperature decrease
- Flanged end connections
- 2-way configuration
- 2" and 2-1/2" sizes
- 150 PSI water pressure rating
- 225 PSI proof pressure

CONSTRUCTION DETAILS

- Monel internals
- Buna-N diaphragms & seals
- Bronze body
- Flange: ANSI B16.24



VALVE SIZING CHART_

	VALVE PART PIPE C			DIMENSIONS					FLANGE DATA			
	NUMBER	SIZE	\sim	A	С	D	E	F	G	Н	N	В
Γ	DA200T-FL	2"	20	6-5/8"	5-1/16"	6-11/32"	5/8"	6"	2-1/4"	3/4"	4	4-3/4"
	DA250T-FL	2-1/2"	26	6-3/4"	5-5/16"	6-19/32"	11/16"	7"	2-3/4"	3/4"	4	5-1/2"

METREX VALVE CORP. ENGINEERED CONTROL SOLUTIONS FOR HVAC • REFRIGERATION • MARINE • NUCLEAR 505 S. Vermont Ave., Glendora, CA 91741, USA (800) 266-4027 Fax: (626) 335-1514 www.metrexvalve.com Data subject to change without notice.

PAGE 1 OF 4



DAT-FL

2-WAY DIRECT ACTING WATER REGULATING VALVE WITH THERMOSTATIC ACTUATOR

ORDERING INFORMATION

PAGE 2 OF 4

Change to Full Open

Across the Range*

35 to 12 F (19 to 7 C)

25 to 12 F (14 to 7C)

 Use the valve sizing chart on the preceding page tables and charts on page 4 to determine the complete part number.

BASIC PART NO.: DA2 T - FL- 50M-XXX-X



- ACTUATOR PART NUMBER (Pg. 4) -
- The optional reverse acting configuration (closes on temperature increase) is designated by an "R" after the T.

Example: DA200TR-FL-50M-XXX-X

FLOW DATA

S standard	90 to 140 F (30 to 60 C)	20 to 12 F (11 to 7 C)				
H high	100 to 170 F (40 to 80 C)	25 to 12 F (14 to 7C)				
V very high	160 to 230 F (70 to 110 C)	40 to 21 F (22 to 12 C)				
* The temperature change necessary to bring the valve from crack to full open decreases exponentially from the low end of the Crack Open Temperature to the high end of the Crack Open Temperature in each range. Example: a valve with a S (standard) range actuator set to						

TEMPERATURE RANGES.

Range

L low

Designator

X cross ambient

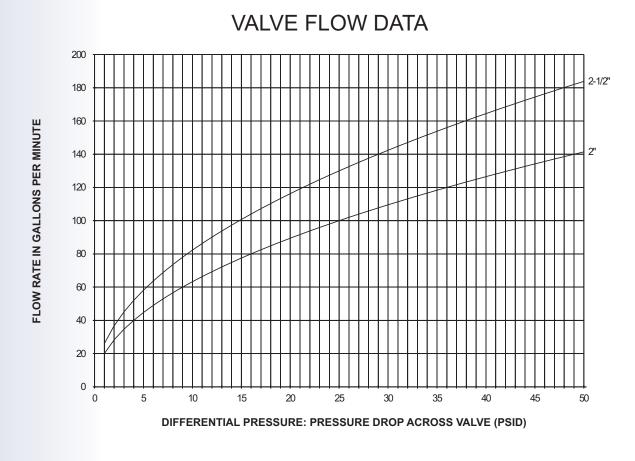
perature in each actuator set to open at 95°F will require an approximate rise in temperature of 20°F to go full open. The same valve set to open at 135°F will require an approximate rise in temperature of 12°F to go full open.

Crack Open Temperature

Adjustment Range

5 to 105 F (-15 to 40 C)

60 to 140 F (15 to 60 C)



METREX VALVE CORP. ENGINEERED CONTROL SOLUTIONS FOR HVAC . REFRIGERATION . MARINE . NUCLEAR 505 S. Vermont Ave., Glendora, CA 91741, USA (800) 266-4027 Fax: (626) 335-1514 www.metrexvalve.com

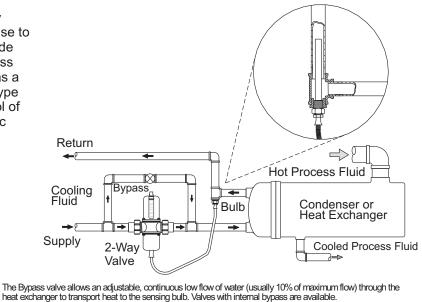


DAT-FL 2-WAY DIRECT ACTING WATER REGULATING VALVE WITH THERMOSTATIC ACTUATOR

PAGE 3 OF 4

2-WAY TEMPERATURE REGULATOR TYPICAL APPLICATION

Thermostatic actuated valves are typically used to modulate the water flow in response to a temperature signal and are used in a wide variety of industrial and commercial process control applications where water is used as a heat transfer medium. For example, this type of valve is used to maintain precise control of the temperature of Hydraulic fluid in plastic injection molding Equipment.



INSTALLATION INSTRUCTIONS

- 1) Valves can be mounted in any position without affecting performance. However, for ease of adjustment consider the accessibility of the adjusting screw.
- 2) Connect the incoming water line to the valve inlet. Direction of water flow (see drawing) is indicated by the arrow cast on the side of the valve body.
- 3) Insert / Install sensing bulb in desired location.

GENERAL DESCRIPTION

The DA series valves are direct acting, modulating water regulating valves utilizing a diaphragm construction to give a smooth, well balanced action. The pressure-balanced design and low frictional co-efficient of the diaphragm assure fast response to changes in temperature and protection against both gradual and sudden water pressure changes. All sliding parts and adjustment springs are isolated from the water flow by the leak proof diaphragms.

Adjustment_

To adjust temperature setting, use wrench and turn adjusting screw on top of the spring housing. Turn
counter clockwise to raise the temperature and clockwise to lower.

MANUAL OVERRIDE

 All valves may be manually flushed by inserting a screwdriver in openings at opposite sides of the spring housing and lifting the lower spring plate to open the valve. The valve adjustment is not affected by manual flushing.



METREXVALVE

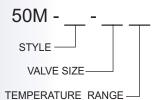
DAT-FL

2-WAY DIRECT ACTING WATER REGULATING VALVE WITH THERMOSTATIC ACTUATOR

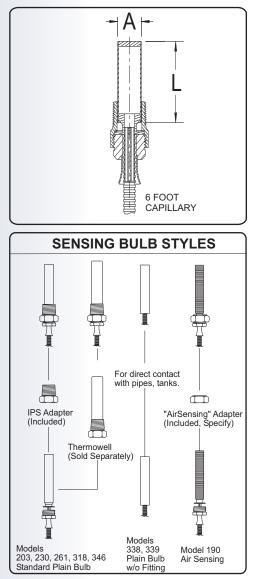
TO DETERMINE ACTUATOR PART NUMBER

PAGE 4 OF 4

- 1. Select the desired Bulb style for the appropriate valve series.
- 2. Select the Applicable Valve size.
- 3. Select the Temperature Range to reference the part number.



Example: For a 2" 2-Way application to control at 110°F, you could select our DAT Series valve and specify a 50M-203-2S thermostatic actuator (see Model 203 on right).



MODEL 190 • FINNED TUBE AIR SENSING TYPE • "A"=3/4"				
VALVE SIZE	TEMPERATURE RANGE (°F)	L (in)	PART NUMBER	
2 2 1/2	90-140	20.00	50M-190-2S	
2, 2-1/2	100-170 or 160-230	20.00	50M-190-2H or 2V	

MODEL 203 • 3/4" NPT INSERTION TYPE • "A"=3/4"						
VALVE SIZE	TEMPERATURE RANGE (°F)	L (in)	PART NUMBER			
	5-105 or 60-140	41.00	50M-203-2L or 2X			
2, 2-1/2	90-140	11.00	50M-203-2S			
	100-170 or 160-230	11.00	50M-203-2H or 2V			

MODEL 230 • 1/2" NPT INSERTION TYPE • "A"=9/16"					
VALVE SIZE TEMPERATURE RANGE (°F)		L (in)	PART NUMBER		
2. 2-1/2	90-140	21.00	50M-230-2S		
2, 2-1/2	100-170 or 160-230	21.00	50M-230-2H or 2V		

MODEL 338 • PLAIN TUBE STRAP-ON TYPE • "A"=3/4"					
VALVE SIZE	TEMPERATURE RANGE (°F)	L (in)	PART NUMBER		
	5-105 or 60-140	41.00	50M-338-2L or 2X		
2, 2-1/2	90-140	11.00	50M-338-2S		
	100-170 or 160-230	11.00	50M-338-2H or 2V		

MODEL 346 • 1" NPT INSERTION TYPE • "A"=1"					
VALVE SIZE	TEMPERATURE RANGE (°F)	L (in)	PART NUMBER		
2, 2-1/2	5-105 or 60-140	26.00	50M-346-2L or 2X		

METREX VALVE CORP. ENGINEERED CONTROL SOLUTIONS FOR HVAC • REFRIGERATION • MARINE • NUCLEAR 505 S. Vermont Ave., Glendora, CA 91741, USA (800) 266-4027 Fax: (626) 335-1514 www.metrexvalve.com