

900T-SE-3W

Screwed end connections NPT

3-Way configuration

3/8" thru 1-1/2" sizes

225 PSI proof pressure

3-WAY DIRECT ACTING WATER REGULATING VALVE WITH THERMOSTATIC ACTUATOR

0

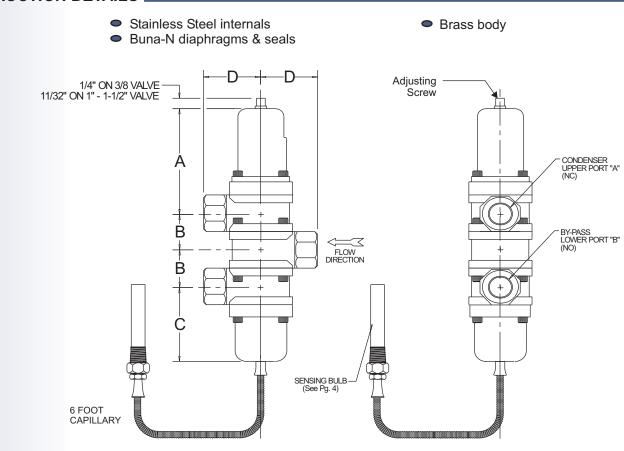
0

0

SELECTION CRITERIA

- Fresh water use
- Direct acting
- Actuation by temperature
- 150 PSI water pressure rating

CONSTRUCTION DETAILS _



VIEW: "BP" ORIENTATION Reference Metrex drawing 900P-SE-3W

*NOTE: Normally closed (NC) ports open on temperature increase, normally open (NO) ports close on temperature increase.

VALVE SIZING CHART-

VALVE PART	PIPE	Cv	DIMENSIONS				APPROX.
NUMBER	SIZE	9	Α	В	С	D	SHIP WT.
900T-37SE-3W	3/8"	1.5	3-15/32"	1-1/32"	2-5/32"	1-23/64"	5#
900T-50SE-3W	1/2"	3.8	3-3/4"	1-3/16"	2-47/64"	1-9/16"	7#
900T-75SE-3W	3/4"	6.3	3-7/8"	1-21/64"	2-27/32"	1-3/4"	10#
900T-100SE-3W	1"	11	6-1/8"	1-3/4"	3-11/16"	2-3/8"	15#
900T-125SE-3W	1-1/4"	14.5	6-19/32"	2-1/32"	4-5/32"	2-5/8"	17#
900T-150SE-3W	1-1/2"	17	6-19/32"	2-7/32"	4-5/32"	2-3/4"	20#

METREX VALVE CORP. ENGINEERED CONTROL SOLUTIONS FOR HVAC . REFRIGERATION . MARINE . NUCLEAR

505 S. Vermont Ave., Glendora, CA 91741, USA (800) 266-4027 Fax: (626) 335-1514 www.metrexvalve.com Data subject to change without notice.

PAGE 1 OF 4



900T-SE-3W

3-WAY DIRECT ACTING WATER REGULATING VALVE WITH THERMOSTATIC ACTUATOR

ORDERING INFORMATION

PAGE 2 OF 4

 Use the valve sizing chart on the preceding page tables and charts on page 4 to determine the complete part number.

BASIC PART NO.: 900T - _ - _SE-3W- <u>50M-XXX-X</u>

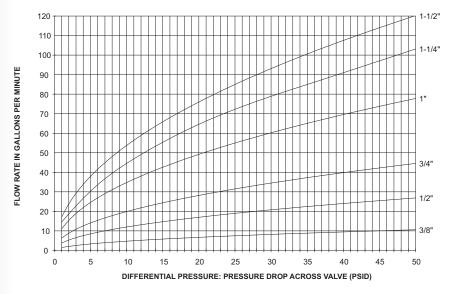
VALVE SIZING CHART ______ VALVE CONFIGURATION ______ ACTUATOR PART NUMBER (Pg. 4) ___

FLOW DATA

Temperature Ranges _____

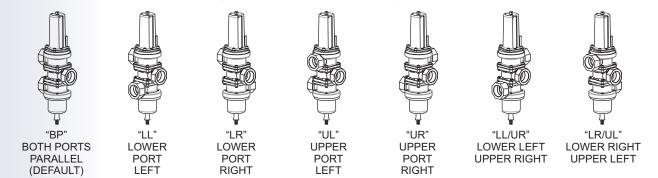
Range Designator	Crack Open Temperature Adjustment Range	Change to Full Open Across the Range*
L low	5 to 105 F (-15 to 40 C)	35 to 12 F (19 to 7 C)
X cross ambient	60 to 140 F (15 to 60 C)	25 to 12 F (14 to 7C)
S standard	90 to 140 F (30 to 60 C)	20 to 12 F (11 to 7 C)
H high	100 to 170 F (40 to 80 C)	25 to 12 F (14 to 7C)
V very high	160 to 230 F (70 to 110 C)	40 to 21 F (22 to 12 C)

* The temperature change necessary to bring the valve from crack to full open decreases exponentially from the low end of the Crack Open Temperature to the high end of the Crack Open Temperature in each range. Example: a valve with a S (standard) range actuator set to open at 95°F will require an approximate rise in temperature of 20°F to go full open. The same valve set to open at 135°F will require an approximate rise in temperature of 12°F to go full open.



VALVE CONFIGURATION

NOTE: The "BP" port orientation is standard, does not need to be specified.



METREX VALVE CORP. ENGINEERED CONTROL SOLUTIONS FOR HVAC • REFRIGERATION • MARINE • NUCLEAR 505 S. Vermont Ave., Glendora, CA 91741, USA (800) 266-4027 Fax: (626) 335-1514 www.metrexvalve.com

METREXVALVE

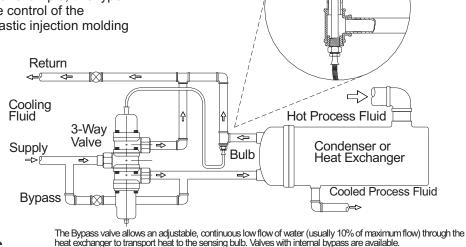
900T-SE-3W

3-WAY DIRECT ACTING WATER REGULATING VALVE WITH THERMOSTATIC ACTUATOR

3-WAY TEMPERATURE REGULATOR TYPICAL APPLICATION

PAGE 3 OF 4

• Thermostatic actuated valves are typically used to modulate the water flow in response to a temperature signal and are used in a wide variety of industrial and commercial process control applications where water is used as a heat transfer medium. For example, this type of valve is used to maintain precise control of the temperature of Hydraulic fluid in plastic injection molding Equipment.



INSTALLATION INSTRUCTIONS

- 1) Valves can be mounted in any position without affecting performance. However, for ease of adjustment consider the accessibility of the adjusting screw.
- 2) Connect the incoming water line to the valve inlet. Direction of water flow (see drawing) is indicated by the arrow cast on the side of the valve body.
- 3) Insert / Install sensing bulb in desired location.

GENERAL DESCRIPTION _

The 900 series valves are direct acting, modulating water regulating valves utilizing a diaphragm construction to give a smooth, well balanced action. The pressure-balanced design and low frictional coefficient of the diaphragm assure fast response to changes in temperature and protection against both gradual and sudden water pressure changes. All sliding parts and adjustment springs are isolated from the water flow by the leak proof diaphragms.

Adjustment_

To adjust temperature setting, use wrench and turn adjusting screw on top of the spring housing. Turn
counter clockwise to raise the temperature and clockwise to lower.

MANUAL OVERRIDE

 All valves may be manually flushed by inserting a screwdriver in openings at opposite sides of the spring housing and lifting the lower spring plate to open the valve. The valve adjustment is not affected by manual flushing.



METREX VALVE CORP. ENGINEERED CONTROL SOLUTIONS FOR HVAC • REFRIGERATION • MARINE • NUCLEAR 505 S. Vermont Ave., Glendora, CA 91741, USA (800) 266-4027 Fax: (626) 335-1514 www.metrexvalve.com

METREXVALVE

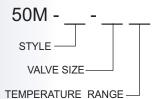
900T-SE-3W

3-WAY DIRECT ACTING WATER REGULATING VALVE WITH THERMOSTATIC ACTUATOR

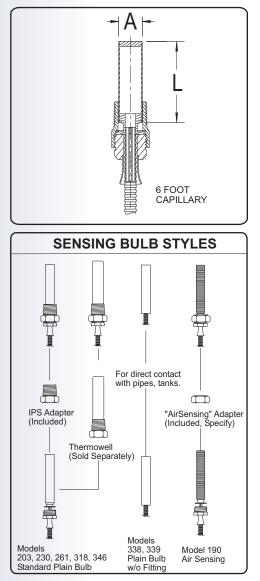
TO DETERMINE ACTUATOR PART NUMBER

PAGE 4 OF 4

- 1. Select the desired Bulb style for the appropriate valve series.
- 2. Select the Applicable Valve size.
- 3. Select the Temperature Range to reference the part number.



Example: For a 1" 3-Way application to control at 110°F, you could select our 900 Series valve and specify a 50M-203-1S thermostatic actuator (see Model 203 on right).



MODEL 190 • FINNED TUBE AIR SENSING TYPE • "A"=3/4"			
VALVE SIZE	TEMPERATURE RANGE (°F)	L (in)	PART NUMBER
	5-105 or 60-140	6.00	50M-190-37L or 37X
3/8	90-140	2.00	50M-190-37S
	100-170 or 160-230	2.00	50M-190-37H or 37V
	5-105 or 60-140	9.00	50M-190-50L or 50X
1/2, 3/4	90-140	3.00	50M-190-50S
	100-170 or 160-230	3.00	50M-190-50H or 50V
	5-105 or 60-140	24.00	50M-190-1L or 1X
1, 1-1/4, 1-1/2	90-140	7.00	50M-190-1S
	100-170 or 160-230	7.00	50M-190-1H or 1V

MODEL 203 • 3/4" NPT INSERTION TYPE • "A"=3/4"			
VALVE SIZE	TEMPERATURE RANGE (°F)	L (in)	PART NUMBER
	5-105 or 60-140	4.50	50M-203-37L or 37X
3/8	90-140	2.25	50M-203-37S
	100-170 or 160-230	2.25	50M-203-37H or 37V
	5-105 or 60-140	6.00	50M-203-50L or 50X
1/2, 3/4	90-140	2.25	50M-203-50S
	100-170 or 160-230	2.25	50M-203-50H or 50V
	5-105 or 60-140	15.00	50M-203-1L or 1X
1, 1-1/4, 1-1/2	90-140	4.50	50M-203-1S
	100-170 or 160-230	4.50	50M-203-1H or 1V

MODEL 230 • 1/2" NPT INSERTION TYPE • "A"=9/16"			
VALVE SIZE	TEMPERATURE RANGE (°F)	L (in)	PART NUMBER
	5-105 or 60-140	8.00	50M-230-37L or 37X
3/8	90-140	2.00	50M-230-37S
	100-170 or 160-230	2.00	50M-230-37H or 37V
	5-105 or 60-140	11.00	50M-230-50L or 50X
1/2, 3/4	90-140	4.00	50M-230-50S
	100-170 or 160-230	4.00	50M-230-50H or 50V
1, 1-1/4, 1-1/2	5-105 or 60-140	30.00	50M-230-1L or 1X
	90-140	8.00	50M-230-1S
	100-170 or 160-230	8.00	50M-230-1H or 1V

MODEL 338 • PLAIN TUBE STRAP-ON TYPE • "A"=3/4"				
VALVE SIZE	TEMPERATURE RANGE (°F)	L (in)	PART NUMBER	
	5-105 or 60-140	4.50	50M-338-37L or 37X	
3/8	90-140	2.25	50M-338-37S	
	100-170 or 160-230	2.25	50M-338-37H or 37V	
	5-105 or 60-140	6.00	50M-338-50L or 50X	
1/2, 3/4	90-140	2.25	50M-338-50S	
	100-170 or 160-230	2.25	50M-338-50H or 50V	
	5-105 or 60-140	15.00	50M-338-1L or 1X	
1, 1-1/4, 1-1/2	90-140	4.50	50M-338-1S	
	100-170 or 160-230	4.50	50M-338-1H or 1V	

MODEL 346 • 1" NPT INSERTION TYPE • "A"=1"				
VALVE SIZE	TEMPERATURE L (in) PART NUMBER			
1, 1-1/4, 1-1/2	5-105 or 60-140	10.00	50M-346-1L or 1X	

METREX VALVE CORP. ENGINEERED CONTROL SOLUTIONS FOR HVAC • REFRIGERATION • MARINE • NUCLEAR 505 S. Vermont Ave., Glendora, CA 91741, USA (800) 266-4027 Fax: (626) 335-1514 www.metrexvalve.com